### Annual Financial Report

### Prior Lake-Spring Lake Watershed District

Prior Lake, Minnesota

For the Year Ended December 31, 2014



#### PRIOR LAKE-SPRING LAKE WATERSHED DISTRICT PRIOR LAKE, MINNESOTA

ANNUAL FINANCIAL REPORT

FOR THE YEAR ENDED DECEMBER 31, 2014

# PRIOR LAKE-SPRING LAKE WATERSHED DISTRICT PRIOR LAKE, MINNESOTA ANNUAL FINANCIAL REPORT TABLE OF CONTENTS FOR THE YEAR ENDED DECEMBER 31, 2014

	Page No.
INTRODUCTORY SECTION	
Board of Managers and Appointed Officials	5
FINANCIAL SECTION	
Independent Auditor's Report	9
Management's Discussion and Analysis	13
Basic Financial Statements	
Government-wide Financial Statements	
Statement of Net Position	22
Statement of Activities	23
Fund Financial Statements	
Governmental Funds	
Balance Sheet	26
Reconciliation of the Balance Sheet to the Statement of Net Position	29
Statement of Revenues, Expenditures and Changes in Fund Balances	30
Reconciliation of the Statement of Revenues, Expenditures and	
Changes in Fund Balances to the Statement of Activities	32
General Fund	
Statement of Revenues, Expenditures and Changes in Fund Balances - Budget and Actual	33
Implementation Fund	
Statement of Revenues, Expenditures and Changes in Fund Balances - Budget and Actual	34
Notes to the Financial Statements	35
OTHER REQUIRED REPORTS	
Independent Auditor's Report on Minnesota Legal Compliance	51

#### INTRODUCTORY SECTION

PRIOR LAKE-SPRING LAKE WATERSHED DISTRICT PRIOR LAKE, MINNESOTA

FOR THE YEAR ENDED DECEMBER 31, 2014

#### PRIOR LAKE-SPRING LAKE WATERSHED DISTRICT PRIOR LAKE, MINNESOTA BOARD OF MANAGERS AND APPOINTED OFFICIALS FOR THE YEAR ENDED DECEMBER 31, 2014

#### **MANAGERS**

Name	Title
Curt Hennes	President
Marianne Breitbach	Vice President
Charlie Howley	Secretary
Woody Spitzmueller	Treasurer
Fred Corrigan	Manager
STAFF	
Diane Lynch Amy Tucci	District Administrator Administrative Assistant
Jaime Rockney Maggie Karschnia	Water Resources Specialist Project Manager

#### FINANCIAL SECTION

PRIOR LAKE-SPRING LAKE WATERSHED DISTRICT PRIOR LAKE, MINNESOTA

FOR THE YEAR ENDED DECEMBER 31, 2014



#### INDEPENDENT AUDITOR'S REPORT

To the Honorable Managers of the Prior Lake-Spring Lake Watershed District Prior Lake, Minnesota

#### **Report on the Financial Statements**

We have audited the accompanying financial statements of the governmental activities and each major fund of the Prior Lake-Spring Lake Watershed District (the District), Prior Lake, Minnesota, as of and for the year ended December 31, 2014, and the related notes to the financial statements, which collectively comprise the District's basic financial statements as listed in the table of contents.

#### Management's Responsibility for the Financial Statements

Management is responsible for the preparation and fair presentation of these financial statements in accordance with accounting principles generally accepted in the United States of America; this includes the design, implementation, and maintenance of internal control relevant to the preparation and fair presentation of financial statements that are free from material misstatement, whether due to fraud or error.

#### **Auditor's Responsibility**

Our responsibility is to express opinions on these financial statements based on our audit. We conducted our audit in accordance with auditing standards generally accepted in the United States of America. Those standards require that we plan and perform the audit to obtain reasonable assurance about whether the financial statements are free of material misstatement.

An audit involves performing procedures to obtain audit evidence about the amounts and disclosures in the financial statements. The procedures selected depend on the auditor's judgment, including the assessment of the risks of material misstatement of the financial statements, whether due to fraud or error. In making those risk assessments, the auditor considers internal control relevant to the District's preparation and fair presentation of the financial statements in order to design audit procedures that are appropriate in the circumstances, but not for the purpose of expressing an opinion on the effectiveness of the District's internal control. Accordingly, we express no such opinion. An audit also includes evaluating the appropriateness of accounting policies used and the reasonableness of significant accounting estimates made by management, as well as evaluating the overall presentation of the financial statements.

We believe that the audit evidence we have obtained is sufficient and appropriate to provide a basis for our audit opinions.

#### **Opinions**

In our opinion, the financial statements referred to above present fairly, in all material respects, the respective financial position of the governmental activities and each major fund of the District as of December 31, 2014, and the respective changes in financial position and the respective budgetary comparison for the General fund and Implementation fund for the year then ended in accordance with accounting principles generally accepted in the United States of America.

#### Other Matters

#### Required Supplementary Information

Accounting principles generally accepted in the United States of America require that the Management's Discussion and Analysis starting on page 13 be presented to supplement the basic financial statements. Such information, although not a part of the basic financial statements, is required by the Governmental Accounting Standards Board who considers it to be an essential part of financial reporting for placing the basic financial statements in an appropriate operational, economic, or historical context. We have applied certain limited procedures to the required supplementary information in accordance with auditing standards generally accepted in the United States of America, which consisted of inquiries of management about the methods of preparing the information and comparing the information for consistency with management's responses to our inquiries, the basic financial statements, and other knowledge we obtained during our audit of the basic financial statements. We do not express an opinion or provide any assurance on the information because the limited procedures do not provide us with sufficient evidence to express an opinion or provide any assurance.

#### Other Information

Our audit was conducted for the purpose of forming opinions on the financial statements that collectively comprise the District's basic financial statements. The introductory section is presented for purposes of additional analysis and is not a required part of the basic financial statements.

The introductory section has not been subjected to the auditing procedures applied in the audit of the basic financial statements, and accordingly, we do not express an opinion or provide any assurance on it.

ABDO, EICK & MEYERS, LLP Minneapolis, Minnesota

Oldo Eich & Mayus, LLP

April 24, 2015

#### Management's Discussion and Analysis

As management of the Prior Lake-Spring Lake Watershed District (the District), Prior Lake, Minnesota, we offer readers of the District's financial statements this narrative overview and analysis of the financial activities of the District for the fiscal year ended December 31, 2014. We encourage readers to consider the information presented here in conjunction with the financial statements, which follow this section.

#### **Financial Highlights**

- The assets of the District exceeded its liabilities at the close of the most recent fiscal year by \$825,999 (net position). Because the District has a large amount of net position invested in capital assets and restricted for the Prior Lake outlet channel, the unrestricted net position is (\$525,180).
- The District's total net position decreased by \$137,418. These were unplanned expenses, the most significant of which was clean-up efforts from the flooding in the summer of 2014.
- As of the close of the current fiscal year, the District's governmental funds reported combined ending fund balances of \$1,056,744, a decrease of \$243,258 in comparison with the prior year. This decrease in fund balance is due to large expenditures for clean-up from the flooding in the summer of 2014.
- The ending General fund balance is \$123,256, \$120,256 of which is unassigned and \$3,000 is nonspendable due to prepaid items.
- The District's total debt decreased \$130,772. This was due to scheduled payments made on bonds during the year.

#### **Overview of the Financial Statements**

This discussion and analysis is intended to serve as an introduction to the District's basic financial statements. The District's basic financial statements are comprised of three components: 1) government-wide financial statements, 2) fund financial statements, and 3) notes to the financial statements.

The financial statements include notes that explain some of the information in the financial statements and provide more detailed data. The statements are followed by a section of combining and individual fund financial statements and schedules that further explains and supports the information in the financial statements. Figure 1 shows how the required parts of this annual report are arranged and relate to one another.

Figure 1
Required Components of the
District's Annual Financial Report

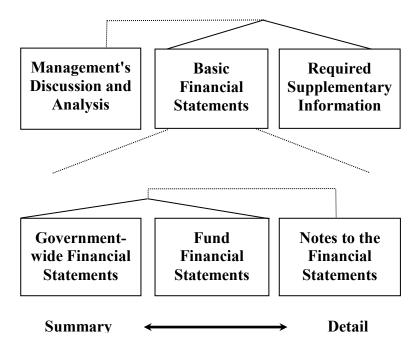


Figure 2 summarizes the major features of the District's financial statements, including the portion of the District they cover and the types of information they contain. The remainder of this overview section of management's discussion and analysis explains the structure and contents of each of the statements.

Figure 2
Major features of the Government-wide and Fund Financial Statements

	Fund Financial Statements					
	<b>Government-wide Statements</b>	Governmental Funds				
Scope	Entire District	The activities of the District				
Required financial statements	Statement of Net Position	Balance Sheet				
	Statement of Activities	Statement of Revenues, Expenditures, and Changes in Fund Balances				
Accounting Basis and measurement focus	Accrual accounting and economic resources focus	Modified accrual accounting and current financial resources focus				
Type of asset/liability information	All assets and liabilities, both financial and capital, and short-term and long-term	Only assets expected to be used up and liabilities that come due during the year or soon thereafter; no capital assets included				
Type of deferred outflows/inflows of resources information	All deferred outflows/inflows of resources, regardless of when cash is received or paid	Only deferred outflows of resources expected to be used up and deferred inflows of resources that come due during the year or soon thereafter; no capital assets included				
Type of inflow/outflow information	All revenues and expenses during year, regardless of when cash is received or paid	Revenues for which cash is received during or soon after the end of the year; expenditures when goods or services have been received and payment is due during the year or soon thereafter				

**Government-wide financial statements.** The government-wide financial statements are designed to provide readers with a broad overview of the District's finances, in a manner similar to a private-sector business.

The *statement of net position* presents information on all of the District's assets and liabilities, with the difference between the two reported as *net position*. Over time, increases or decreases in net position may serve as a useful indicator of whether the financial position of the District is improving or deteriorating.

The *statement of activities* presents information showing how the District's net position changed during the most recent fiscal year. All changes in net position are reported as soon as the underlying event giving rise to the change occurs, *regardless of the timing of related cash flows*. Thus, revenues and expenses are reported in this statement for some items that will only result in cash flows in future fiscal periods (e.g., grants and earned but unused vacation and sick leave).

The governmental activities of the District include general government, programs and interest on long-term debt.

The government-wide financial statements start on page 22 of this report.

**Fund financial statements.** A *fund* is a grouping of related accounts that is used to maintain control over resources that have been segregated for specific activities or objectives. The District, like other state and local governments, uses fund accounting to ensure and demonstrate compliance with finance-related legal requirements. The District currently maintains five governmental funds.

Governmental funds. Governmental funds are used to account for essentially the same functions reported as governmental activities in the government-wide financial statements. However, unlike the government-wide financial statements, governmental fund financial statements focus on near-term inflows and outflows of spendable resources, as well as on balances of spendable resources available at the end of the fiscal year. Such information may be useful in evaluating a government's near-term financing requirements.

Because the focus of governmental funds is narrower than that of the government-wide financial statements, it is useful to compare the information presented for *governmental funds* with similar information presented for *governmental activities* in the government-wide financial statements. By doing so, readers may better understand the long-term impact by the government's near-term financing decisions. Both the governmental fund balance sheets and the governmental fund statements of revenues, expenditures and changes in fund balances provide a reconciliation to facilitate this comparison between *governmental funds* and *governmental activities*.

The District adopts an annual appropriated budget for its General and Implementation fund. A budgetary comparison statement has been provided for the General and Implementation fund to demonstrate compliance with this budget.

The basic governmental fund financial statements start on page 26 of this report.

**Notes to the financial statements.** The notes provide additional information that is essential to a full understanding of the data provided in the government-wide and fund financial statements. The notes to the financial statements start on page 35 of this report.

#### **Government-wide Financial Analysis**

As noted earlier, net position may serve over time as a useful indicator of a government's financial position. In the case of the District, assets exceeded liabilities by \$825,999 at the close of the most recent fiscal year.

The largest portions of the District's net position (106 percent) are net investment in capital assets (e.g., land, land improvements, and easements). The net position invested in capital assets is not available for future spending.

#### Prior Lake-Spring Lake Watershed District's Summary of Net Position

	Decemb	Increase	
	2014	2013	(Decrease)
Assets	·	<del></del>	
Current	\$ 1,517,758	\$ 1,678,032	\$ (160,274)
Capital	876,850	901,862	(25,012)
Total assets	2,394,608	2,579,894	(185,286)
Liabilities			
Current	453,430	370,526	82,904
Noncurrent	1,115,179	1,245,951	(130,772)
Total liabilities	1,568,609	1,616,477	(47,868)
Net position			
Net investment in capital assets	876,850	901,862	(25,012)
Restricted	474,329	431,374	42,955
Unrestricted	(525,180)	(369,819)	(155,361)
Total net position	\$ 825,999	\$ 963,417	\$ (137,418)

At the end of the current fiscal year, the District is able to report positive balances in all but the unrestricted net position category.

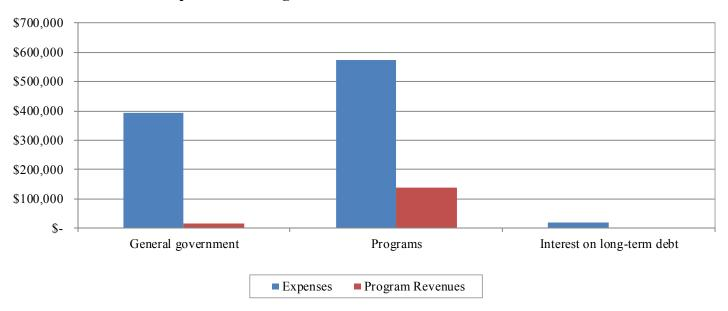
Governmental activities. Governmental activities decreased the District's net position by \$137,418.

#### Prior Lake-Spring Lake Watershed District's Changes in Net Position

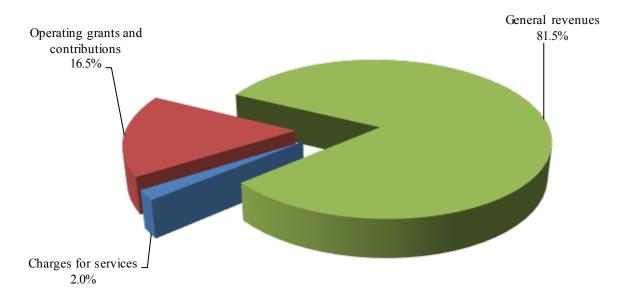
	December 31,				Increase	
	 2014		2013		(Decrease)	
Revenues					_	
Program						
Charges for services	\$ 17,028	\$	8,271	\$	8,757	
Operating grants and contributions	140,326		131,561		8,765	
General						
Property taxes	679,535		667,479		12,056	
Unrestricted investment earnings	 13,242		(35,475)		48,717	
Total revenues	 850,131		771,836		78,295	
Expenses						
General government	393,898		655,932		(262,034)	
Programs	572,481		1,175,390		(602,909)	
Interest on long-term debt	 21,170		69,558		(48,388)	
Total expenses	 987,549		1,900,880		(913,331)	
Change in net position	(137,418)		(1,129,044)		991,626	
Net position, January 1	 963,417		2,092,461		(1,129,044)	
Net position, December 31	\$ 825,999	\$	963,417	\$	(137,418)	

The following graph depicts various governmental activities and shows the revenue and expenses directly related to those activities.

#### **Expenses and Program Revenues - Governmental Activities**



#### **Revenues by Source - Governmental Activities**



#### Financial Analysis of the Government's Funds

As noted earlier, the District uses fund accounting to ensure and demonstrate compliance with finance-related legal requirements.

Governmental funds. The focus of the District's governmental funds is to provide information on near-term inflows, outflows and balances of spendable resources. Such information is useful in assessing the District's financing requirements. In particular, unassigned fund balance may serve as a useful measure of a government's net resources available for spending at the end of the fiscal year.

As of the end of the current fiscal year, the District's governmental funds reported combined ending fund balances of \$1,056,744, a decrease of \$243,258 in comparison with the prior year. Approximately 11.4 percent of this total amount, \$120,256, constitutes *unassigned* fund balance, which is available for spending at the District's discretion. The remainder of fund balance (\$936,488) is not available for new spending because it is either 1) nonspendable (\$3,000), 2) restricted (\$473,238), or 3) committed (\$460,250) for the purposes described in the fund balance section of the balance sheet.

The General fund is the chief operating fund of the District. At the end of the current year, the fund balance of the General fund was \$123,256. As a measure of the General fund's liquidity, it may be useful to compare total fund balance to total fund expenditures. Total fund balance represents 103.3 percent of 2014 actual expenditures and 125.8 percent of 2015 budgeted fund expenditures. The General fund balance decreased \$18,852 during the current fiscal year.

The fund balance of the Implementation fund at year end was \$460,250 which is a decrease of \$267,025 from the prior year. The decrease is mainly attributable to expenditures for clean-up from the flooding in the summer of 2014.

The JPA/MOA Operations fund balance at year end amounted to \$165,038, which is an increase of \$35,505 from the prior.

The JPA/MOA Emergency fund balance at year end was \$285,503, which is a decrease of \$2,813 from the prior year.

The fund balance of the Bond Debt Service fund increased \$9,927 during the current year.

#### **General Fund Budgetary Highlights**

The District's General fund budget was not amended during the year. The actual results were less favorable than those projected by the 2014 budget. Revenues were over budget by \$2,006, which can be attributed to interest on investments. Expenditures were over budget by \$21,358. The largest variances were provided by miscellaneous, salaries and per diems, and contracted services, which were over budget by \$14,444, \$13,650, and \$3,411, respectively. The overages in miscellaneous were mainly due to dues and subscription expenditures. The overages in salaries and per diems were largely due to more time spent on general government tasks. The contracted services exceeding budget were mainly due to human resources related expenditures that were not budgeted for.

#### **Capital Asset and Debt Administration**

**Capital assets**. The District's investment in capital assets for its governmental activities as of December 31, 2014, amounts to \$876,850 (net of accumulated depreciation). This investment in capital assets includes land, easements, and land improvements. The total decrease in the District's investment in capital assets for the current fiscal year was 2.8 percent.

Additional information on the District's capital assets can be found in Note 3B on page 44 of this report.

### Prior Lake-Spring Lake Watershed District's Capital Assets (net of depreciation)

	December 31,					Increase	
	2014		2013		(Decrease)		
Land	\$	37,800	\$	37,800	\$	-	
Permanent easements		578,120		578,120		_	
Land improvements		260,930		285,942		(25,012)	
Total	\$	876,850	\$	901,862	\$	(25,012)	

The decrease is fully attributable to deprecation.

**Long-term debt.** At the end of the current fiscal year, the District had total bonded debt outstanding of \$1,104,472. This amount is General Obligation crossover refunding bonds.

#### **Prior Lake-Spring Lake Watershed District's Outstanding Debt**

	December 31,				Increase		
	_	2014		2013		(Decrease)	
Tax supported bonds Compensated absences payable	\$	1,104,472 10,707	\$	1,232,968 12,983	\$	(128,496) (2,276)	
Total	\$	1,115,179	\$	1,245,951	\$	(130,772)	

The District's total debt decreased \$130,772 (10.5 percent) during the current fiscal year.

Additional information on the District's long-term debt can be found in Note 3D starting on page 45 of this report.

#### **Economic Factors and Next Year's Budgets**

The District goes through a multi-stage process to develop its annual budget. This first step includes the Cooperators who are a part of the Memorandum of Agreement For Construction, Use, Operation, and Maintenance of the Prior Lake Outlet Channel and Outlet Structure. After this part of the budget is complete, the Watershed District Board meets several times to consider current and projected projects, programs, staff adjustments, etc. to develop the rest of the budget. For the 2015 fiscal year, the District completed an initial project budgeting process in 2014 that included the outlet channel system, the Lower Prior Lake subwatershed, and the upper watershed area that drains into lakes and wetlands. In June 2014, there was a series of storms that resulted in a nearly 500 year rainfall amount which caused significant damage in the watershed. The District and the City of Prior Lake initiated a request for proposal to hire an engineering firm to coordinate a Stormwater Management and Flood Mitigation Study for 2015. The Study will design a new hydraulic and hydrologic model, review water quality and quantity project options and make recommendations on the most effective and efficient options. In addition, District staff will continue to work with FEMA and Minnesota state legislators to secure funding to help pay for damages to the outlet channel.

#### **Requests for Information**

This financial report is designed to provide a general overview of the District's finances for all those with an interest in the District's finances. Questions concerning any of the information provided in this report or requests for additional financial information should be addressed to District Administrator, Prior Lake-Spring Lake Watershed District, 4646 Dakota Street SE, Prior Lake, MN 55372.

#### GOVERNMENT-WIDE FINANCIAL STATEMENTS

PRIOR LAKE-SPRING LAKE WATERSHED DISTRICT PRIOR LAKE, MINNESOTA

FOR THE YEAR ENDED DECEMBER 31, 2014

#### PRIOR LAKE-SPRING LAKE WATERSHED DISTRICT PRIOR LAKE, MINNESOTA STATEMENT OF NET POSITION DECEMBER 31, 2014

	Governmental
A COTTO	Activities
ASSETS	Ф. 1.440.001
Cash and temporary investments	\$ 1,440,081
Receivables	6014
Accounts	6,014
Delinquent taxes	8,491
Accrued interest	1,843
Due from other governments	58,329
Prepaid items	3,000
Capital assets	
Land and permanent easements	615,920
Depreciable assets, net of accumulated depreciation	260,930
TOTAL ASSETS	2,394,608
LIABILITIES	
Accounts payable	68,895
Accrued salaries payable	2,183
Accrued interest payable	907
Permit collateral deposits	68,160
Deposits payable	13,720
Unearned revenue	299,565
Noncurrent liabilities	
Due within one year	140,707
Due in more than one year	974,472
TOTAL LIABILITIES	1,568,609
NET POSITION	
Investment in capital assets	876,850
Restricted	
Debt service	23,788
Prior Lake outlet channel	450,541
Unrestricted	(525,180)
TOTAL NET POSITION	\$ 825,999

## PRIOR LAKE-SPRING LAKE WATERSHED DISTRICT PRIOR LAKE, MINNESOTA STATEMENT OF ACTIVITIES FOR THE YEAR ENDED DECEMBER 31, 2014

Functions/Programs	F	Expenses		Charges for Services	G	am Revenues Operating rants and ontributions	Ca <sub>l</sub> Gran	pital ts and butions	Re Cl Ne Go	t (Expense) evenue and hanges in et Position vernmental Activities
Governmental activities					-		1			
General government	\$	393,898	\$	17,028	\$	-	\$	-	\$	(376,870)
Programs		572,481		-		140,326		-		(432,155)
Interest on long-term debt		21,170								(21,170)
Total	\$	987,549	\$	17,028	\$	140,326	\$			(830,195)
	General r	evenues								
	Proper	ty taxes								679,535
	Unrest	ricted investn	nent ear	rnings						13,242
Total general revenues							692,777			
	Change in	net position								(137,418)
	Net posit	ion, January 1	1							963,417
	Net posit	ion, Decembe	er 31						\$	825,999

#### FUND FINANCIAL STATEMENTS

PRIOR LAKE-SPRING LAKE WATERSHED DISTRICT PRIOR LAKE, MINNESOTA

FOR THE YEAR ENDED DECEMBER 31, 2014

# PRIOR LAKE-SPRING LAKE WATERSHED DISTRICT PRIOR LAKE, MINNESOTA BALANCE SHEET GOVERNMENTAL FUNDS DECEMBER 31, 2014

		<b>405</b> General Fund		509		<b>830</b> PA/MOA
				•		Operations Fund
ASSETS	-	Tuna		Tulid		Tunu
Cash and temporary investments	\$	252,897	\$	530,867	\$	348,117
Receivables						
Accounts		1,500		4,514		-
Delinquent taxes		1,224		5,269		-
Accrued interest		1,843		-		-
Due from other governments		3,254		55,075		-
Prepaid items		3,000				
TOTAL ASSETS	\$	263,718	\$	595,725	\$	348,117
LIABILITIES						
Accounts payable	\$	68,895	\$	-	\$	-
Accrued salaries payable		2,183		-		-
Permit collateral deposits		68,160				-
Deposits payable		-		13,720		-
Unearned revenue		-		116,486		183,079
TOTAL LIABILITIES		139,238		130,206		183,079
DEFERRED INFLOWS OF RESOURCES						
Unavailable revenue - taxes		1,224		5,269		
FUND BALANCES						
Nonspendable		3,000		-		-
Restricted for						
Prior Lake outlet channel		-		-		165,038
Debt service		-		-		-
Committed for						
Water resources management plan		-		460,250		-
Unassigned		120,256				
TOTAL FUND BALANCES		123,256		460,250		165,038
TOTAL LIABILITIES, DEFERRED INFLOWS						
OF RESOURCES, AND FUND BALANCES	\$	263,718	\$	595,725	\$	348,117

850 PA/MOA mergency Fund	920 ond Debt Service Fund	Total Governmental Funds			
\$ 285,503	\$ 22,697	\$	1,440,081		
- - - -	1,998 - - -		6,014 8,491 1,843 58,329 3,000		
\$ 285,503	\$ 24,695	\$	1,517,758		
\$ -	\$ - -	\$	68,895 2,183		
-	-		68,160		
-	-		13,720 299,565		
			452,523		
	 1,998		8,491		
-	-		3,000		
285,503	-		450,541		
-	22,697		22,697		
-	-		460,250		
 			120,256		
 285,503	 22,697		1,056,744		
\$ 285,503	\$ 24,695	\$	1,517,758		

#### PRIOR LAKE-SPRING LAKE WATERSHED DISTRICT RECONCILIATION OF THE BALANCE SHEET TO THE STATEMENT OF NET POSITION GOVERNMENTAL FUNDS DECEMBER 31, 2014

Amounts reported for the governmental activities in the statement of net position are different because

Total fund balances - governmental	\$ 1,056,744
Capital assets used in governmental activities are not financial	
resources and therefore are not reported as assets in governmental funds.	
Cost of capital assets	1,866,498
Less accumulated depreciation	(989,648)
Noncurrent liabilities, are not due and payable in the current period	
and therefore are not reported as liabilities in the funds.	
Long-term liabilities at year-end consist of	
Compensated absences payable	(10,707)
Bonds payable	(1,080,000)
Unamortized bond premium	(24,472)
Some receivables are not available soon enough to pay for the current period's	
expenditures, and therefore, are unavailable in the funds.	
Delinquent taxes receivable	8,491
Governmental funds do not report a liability for accrued interest until due and payable.	(907)
Total net position - governmental activities	\$ 825,999

#### PRIOR LAKE-SPRING LAKE WATERSHED DISTRICT

#### PRIOR LAKE, MINNESOTA

### STATEMENT OF REVENUES, EXPENDITURES AND CHANGES IN FUND BALANCES GOVERNMENTAL FUNDS

#### FOR THE YEAR ENDED DECEMBER 31, 2014

	405		509		<b>830</b> JPA/MOA		
		General Fund		Implementation Fund		Operations Fund	
REVENUES							
Property taxes	\$	98,884	\$	421,108	\$	-	
Intergovernmental				<b>47.000</b>		<b>70. 7</b> 0. <i>6</i>	
Reimbursements/grants		1 440		67,820		72,506	
Interest on investments		1,448		7,407 476		1,320	
Permit and inspection fees Miscellaneous		- 174		16,378		-	
Miscenaneous		1/4		10,378			
TOTAL REVENUES		100,506		513,189		73,826	
EXPENDITURES							
Current							
General government		119,358		218,560		58,256	
Program costs		=		444,448		103,021	
Debt service							
Principal Library and Addison		-		-		-	
Interest and other					-		
TOTAL EXPENDITURES		119,358		663,008		161,277	
EXCESS (DEFICIENCY) OF REVENUES							
OVER (UNDER) EXPENDITURES		(18,852)		(149,819)		(87,451)	
OTHER FINANCING SOURCES (USES)							
Transfers in		-		-		122,956	
Transfers out		<u> </u>		(117,206)			
TOTAL OTHER FINANCING SOURCES (USES)		-		(117,206)		122,956	
NET CHANGE IN FUND BALANCES		(18,852)		(267,025)		35,505	
FUND BALANCES, JANUARY 1		142,108		727,275		129,533	
FUND BALANCES, DECEMBER 31	\$	123,256	\$	460,250	\$	165,038	

850 JPA/MOA Emergency Fund	920 Bond Debt Service Fund		Total Governmental Funds			
\$ -	\$	159,567	\$	679,559		
2,937		130		140,326 13,242 476 16,552		
2,937		159,697		850,155		
-		-		396,174 547,469		
-		-				
-		125,000 24,770		125,000 24,770		
		149,770		1,093,413		
2,937		9,927		(243,258)		
(5,750)		- 		122,956 (122,956)		
(5,750)						
(2,813)		9,927		(243,258)		
288,316		12,770		1,300,002		
\$ 285,503	\$	22,697	\$	1,056,744		

### PRIOR LAKE-SPRING LAKE WATERSHED DISTRICT PRIOR LAKE, MINNESOTA

#### RECONCILIATION OF THE STATEMENT OF

### REVENUES, EXPENDITURES AND CHANGES IN FUND BALANCES TO THE STATEMENT OF ACTIVITIES

#### GOVERNMENTAL FUNDS

FOR THE YEAR ENDED DECEMBER 31, 2014

Amounts reported for governmental activities in the statement of activities are different because

Total net change in fund balances - governmental funds	\$ (243,258)
Capital outlays are reported in governmental funds as expenditures. However	
in the statement of activities, the cost of those assets is allocated over the	
estimated useful lives as depreciation expense.	
Depreciation expense	(25,012)
The issuance of long-term debt provides current financial resources to governmental funds,	
while the repayment of principal of long-term debt consumes the current financial resources	
of governmental funds. Neither transaction, however, has any effect on net position. Also,	
governmental funds report the effect of premiums, discounts and similar items	
when debt is first issued, whereas these amounts are amortized in the statement of activities.	
Principal repayments	125,000
Amortization of bond premium	3,496
Interest on long-term debt in the statement of activities differs from the amount reported in	
it is due, and thus requires the use of current financial resources. In the statement of activities,	
however interest expense is recognized as the interest accrues, regardless of when it is due.	104
Certain revenues are recognized as soon as they are earned. Under the modified accrual	
basis of accounting, certain revenues cannot be recognized until they are available	
to liquidate liabilities of the current period.	
Property taxes	(24)
Some expenses reported in the statement of activities do not require the use of	
current financial resources and, therefore, are not reported as expenditures	
in governmental funds.	
Compensated absences	2,276
Change in net position - governmental activities	\$ (137,418)

### PRIOR LAKE-SPRING LAKE WATERSHED DISTRICT

#### PRIOR LAKE, MINNESOTA

## STATEMENT OF REVENUES, EXPENDITURES AND CHANGES IN FUND BALANCES - BUDGET AND ACTUAL

#### GENERAL FUND

#### FOR THE YEAR ENDED DECEMBER 31, 2014

	Budgeted Amounts			Actual		Variance with		
	Original		Final		Amounts		Final Budget	
REVENUES								
Property taxes	\$	98,000	\$	98,000	\$	98,884	\$	884
Interest on investments		500		500		1,448		948
Miscellaneous				-		174		174
TOTAL REVENUES		98,500		98,500		100,506		2,006
EXPENDITURES								
Current								
General government								
Salaries and per diems		54,058		54,058		67,708		(13,650)
Payroll taxes and benefits		4,995		4,995		3,860		1,135
PERA contributions		3,638		3,638		2,480		1,158
Health insurance		2,616		2,616		3,708		(1,092)
Legal		8,400		8,400		6,167		2,233
Accounting		4,719		4,719		4,758		(39)
Audit		1,815		1,815		1,470		345
Rent		6,052		6,052		4,748		1,304
Telephone		3,701		3,701		1,934		1,767
Utilities		42		42		-		42
Office supplies		3,491		3,491		1,519		1,972
Insurance and bonds		2,282		2,282		1,357		925
Office equipment		2,130		2,130		1,733		397
Miscellaneous		61		61		14,505		(14,444)
Contracted services				<u> </u>		3,411		(3,411)
TOTAL EXPENDITURES		98,000		98,000		119,358		(21,358)
NET CHANGE IN FUND BALANCES		500		500		(18,852)		(19,352)
FUND BALANCES, JANUARY 1		142,108		142,108		142,108		
FUND BALANCES, DECEMBER 31	\$	142,608	\$	142,608	\$	123,256	\$	(19,352)

The notes to the financial statements are an integral part of this statement.

### PRIOR LAKE-SPRING LAKE WATERSHED DISTRICT

#### PRIOR LAKE, MINNESOTA

## STATEMENT OF REVENUES, EXPENDITURES AND CHANGES IN FUND BALANCES - BUDGET AND ACTUAL

#### IMPLEMENTATION FUND

#### FOR THE YEAR ENDED DECEMBER 31, 2014

	Budgete	ed Amounts	Actual	Variance with Final Budget	
	Original	Final	Amounts		
REVENUES					
Property taxes	\$ 422,000	\$ 422,000	\$ 421,108	\$ (892)	
Intergovernmental					
Reimbursements/grants	-	-	67,820	67,820	
Interest on investments	4,500	4,500	7,407	2,907	
Permit and inspection fees	-	-	476	476	
Miscellaneous		<u> </u>	16,378	16,378	
TOTAL REVENUES	426,500	426,500	513,189	86,689	
EXPENDITURES					
Current					
General government					
Salaries and per diems	124,637	124,637	120,153	4,484	
Payroll taxes and benefits	25,935	25,935	33,689	(7,754)	
Legal	21,600	21,600	1,757	19,843	
Accounting	10,881	10,881	15,954	(5,073)	
Audit	4,185	4,185	4,928	(743)	
Rent	13,953	13,953	15,918	(1,965)	
Telephone and internet	8,532	8,532	6,481	2,051	
Utilities	98	98	358	(260)	
Office Supplies	8,050	8,050	5,094	2,956	
Insurance	5,262	5,262	4,551	711	
Equipment	4,910	4,910	5,810	(900)	
Miscellaneous	139	139	3,867	(3,728)	
Program costs	597,543	597,543	444,448	153,095	
TOTAL EXPENDITURES	825,725	825,725	663,008	162,717	
EXCESS (DEFICIENCY) OF REVENUES	(200.225)	(200, 225)	(140.010)	240.406	
OVER (UNDER) EXPENDITURES	(399,225)	(399,225)	(149,819)	249,406	
OTHER FINANCING USES					
Transfers out		<u> </u>	(117,206)	(117,206)	
NET CHANGE IN FUND BALANCES	(399,225)	(399,225)	(267,025)	132,200	
FUND BALANCES, JANUARY 1	727,275	727,275	727,275		
FUND BALANCES, DECEMBER 31	\$ 328,050	\$ 328,050	\$ 460,250	\$ 132,200	

The notes to the financial statements are an integral part of this statement.

#### Note 1: SUMMARY OF SIGNIFICANT ACCOUNTING POLICIES

#### A. Reporting entity

The Prior Lake-Spring Lake Watershed District (the District), Prior Lake, Minnesota, was organized pursuant to a properly filed petition, on March 4, 1970 with the Board of Water and Soil Resources.

The Mission of the District is to manage and preserve water resources of the District to the best of its ability using input from the community, sound engineering practices, and its ability to efficiently fund beneficial projects which transcend political jurisdictions.

The District is governed by a Board of Managers which consists of five members. The Board of Managers exercises legislative authority and determines all matters of policy. The Board of Managers appoints personnel responsible for the proper administration of all affairs relating to the District's activities.

The District has considered all potential units for which it is financially accountable, and other organizations for which the nature and significance of their relationship with the District are such that exclusion would cause the District's financial statements to be misleading or incomplete. The Governmental Accounting Standards Board (GASB) has set forth criteria to be considered in determining financial accountability. These criteria include appointing a voting majority of an organization's governing body, and (1) the ability of the primary government to impose its will on that organization or (2) the potential for the organization to provide specific benefits to, or impose specific financial burdens on the primary government. The District has no component units that meet the GASB criteria.

#### B. Government-wide and fund financial statements

The government-wide financial statements (i.e., the statement of net position and the statement activities) report information on all of the non-fiduciary activities of the District. For the most part, the effect of interfund activity has been removed from these statements.

The statement of activities demonstrates the degree to which the direct expenses of a given function or segment is offset by program revenues. *Direct expenses* are those that are clearly identifiable with a specific function or segment. Amounts reported as *program revenues* include 1) charges to customers or applicants who purchase, use, or directly benefit from goods, services, or privileges provided by a given function or segment and 2) grants and contributions that are restricted to meeting the operational or capital requirements of a particular function or segment. Other items not properly included among program revenues are reported instead as *general revenues*.

Separate financial statements are provided for governmental funds. Major individual governmental funds are reported as separate columns in the fund financial statements.

#### C. Measurement focus, basis of accounting and basis of presentation

The government-wide financial statements are reported using the economic resources measurement focus and the accrual basis of accounting. Revenues are recorded when earned and expenses are recorded when a liability is incurred, regardless of the timing of related cash flows. Grants and similar items are recognized as revenue as soon as all eligibility requirements imposed by the provider have been met.

Governmental fund financial statements are reported using the current financial resources measurement focus and the modified accrual basis of accounting. Revenues are recognized as soon as they are both measurable and available. Revenues are considered to be available when they are collectible within the current period or soon enough thereafter to pay liabilities of the current period. For this purpose, the District considers revenues to be available if they are collected within 60 days of the end of the current fiscal period. Expenditures generally are recorded when a liability is incurred, as under accrual accounting. However, expenditures related to compensated absences and claims and judgments, are recorded only when payment is due.

#### Note 1: SUMMARY OF SIGNIFICANT ACCOUNTING POLICIES - CONTINUED

Charges for service, assessments to members, grants and interest associated with the current fiscal period are all considered susceptible to accrual and so have been recognized as revenues of the current fiscal period. All other revenue items are considered to be measurable and available only when cash is received by the organization.

Revenue resulting from exchange transactions, in which each party gives and receives essentially equal value, is recorded on the accrual basis when the exchange takes place. On a modified accrual basis, revenue is recorded in the year in which the resources are measurable and become available.

Non-exchange transactions, in which the District receives value without directly giving equal value in return, include grants, entitlement and donations. Eligibility requirements include timing requirements, which specify the year when the resources are required to be used or the year when use is first permitted, matching requirements, in which the District must provide local resources to be used for a specified purpose, and expenditure requirements, in which the resources are provided to the District on a reimbursement basis. On a modified accrual basis, revenue from non-exchange transactions must also be available before it can be recognized.

Unearned revenue arises when assets are recognized before revenue recognition criteria have been satisfied. Grants and entitlements received before eligibility requirements are met are also recorded as unearned revenue.

The District reports the following major governmental funds:

The General fund is the District's primary operating fund. It accounts for all financial resources not accounted for in a different fund of the District.

The *Implementation fund* was established pursuant to Minnesota statutes for funding related to the development and implementation of the District's watershed management plan. By law, this plan must contain a capital improvement plan which allows watershed districts to implement projects without petition. The District may impose an ad valorem levy over the entire watershed or subwatershed to fund these projects or allow funds to accumulate to finance these capital improvement projects. The property tax levy is committed to execute the water resources management plan as filed with the Board of Water and Soil Resources.

The JPA/MOA Operations fund was established to account for activity necessary to monitor the status of the Outlet Channel and ensure the stability and continued performance of the Outlet Channel associated with the cost sharing agreement.

The JPA/MOA Emergency fund was established to account for any major unexpected and necessary expenditures relating to the JPA/MOA agreement.

The *Bond Debt Service fund* was established to account for debt associated with restoring and improving the Prior Lake Outlet and Channel.

When both restricted and unrestricted resources are available for use, it is the District's policy to use restricted resources first, then unrestricted resources as they are needed.

As a general rule the effect of interfund activity has been eliminated from government-wide financial statements.

The preparation of financial statements in conformity with accounting principles generally accepted in the United States of America requires management to make estimates and assumptions that affect certain reported amounts and disclosures. Accordingly, actual results could differ from those estimates.

#### Note 1: SUMMARY OF SIGNIFICANT ACCOUNTING POLICIES - CONTINUED

#### D. Assets, liabilities, deferred inflows of resources and net position or fund equity

#### Deposits and investments

The District's cash and temporary investments are considered to be cash on hand, demand deposits and short term investments with original maturities of three months or less from the date of acquisition.

Cash balances from all funds are pooled and invested, to the extent available, in certificates of deposit and other authorized investments. Earnings from such investments are allocated on the basis of applicable participation by each of the funds.

The District may also invest idle funds as authorized by Minnesota statutes, as follows:

- 1. Direct obligations or obligations guaranteed by the United States or its agencies.
- 2. Shares of investment companies registered under the Federal Investment Company Act of 1940 and received the highest credit rating, rated in one of the two highest rating categories by a statistical rating agency, and have a final maturity of thirteen months or less.
- 3. General obligations of a state or local government with taxing powers rated "A" or better; revenue obligations rated "AA" or better.
- 4. General obligations of the Minnesota Housing Finance Agency rated "A" or better.
- 5. Bankers' acceptances of United States banks eligible for purchase by the Federal Reserve System.
- 6. Commercial paper issued by United States banks corporations or their Canadian subsidiaries, of highest quality category by at least two nationally recognized rating agencies, and maturing in 270 days or less.
- 7. Repurchase or reverse repurchase agreements and securities lending agreements with financial institutions qualified as a "depository" by the government entity, with banks that are members of the Federal Reserve System with capitalization exceeding \$10,000,000, a primary reporting dealer in U.S. government securities to the Federal Reserve Bank of New York, or certain Minnesota securities broker-dealers.
- 8. Guaranteed Investment Contracts (GIC's) issued or guaranteed by a United States commercial bank, a domestic branch of a foreign bank, a United States insurance company, or its Canadian subsidiary, whose similar debt obligations were rated in one of the top two rating categories by a nationally recognized rating agency.

Investments are stated at fair value.

#### Note 1: SUMMARY OF SIGNIFICANT ACCOUNTING POLICIES - CONTINUED

#### Property tax revenue recognition

The Board of Managers annually adopts a tax levy and certifies it to the County in December (levy/assessment date) of each year for collection in the following year. The County is responsible for billing and collecting all property taxes for itself, the City, the local School District and other taxing authorities. Such taxes become a lien on January 1 and are recorded as receivables by the District at that date. Real property taxes are payable (by property owners) on May 15 and October 15 of each calendar year. Personal property taxes are payable by taxpayers on February 28 and June 30 of each year. These taxes are collected by the County and remitted to the District on or before July 7 and December 2 of the same year. The District has no ability to enforce payments of property taxes by property owners. The County possesses this authority.

Government-wide financial statements. The District recognizes property tax revenue in the period for which taxes were levied.

Governmental fund financial statements. The District recognizes property tax revenue when it becomes both measurable and available to finance expenditures of the current period. In practice, current and delinquent taxes and State credits received by the District in July, December, and January are recognized as revenue for the current year. Taxes collected by the County by December 31 (remitted to the District the following January) and taxes and credits not received at year end are classified as delinquent and due from County taxes receivable. The portion of delinquent taxes not collected by the District in January is fully offset by unavailable revenue because they are not available to finance current expenditures.

#### Interfund receivable and payables

Activity between funds that are representative of lending/borrowing arrangements outstanding at the end of the fiscal year are referred to as either "due to/from other funds" (i.e., the current portion of interfund loans) or "advances to/from other funds" (i.e., the non-current portion of interfund loans). All other outstanding balances between funds are reported as "due to/from other funds."

#### Accounts receivable

Accounts receivable include amounts billed for services provided before year end.

#### Prepaid items

Certain payments to vendors reflect costs applicable to future accounting periods and are recorded as prepaid items.

#### Note 1: SUMMARY OF SIGNIFICANT ACCOUNTING POLICIES - CONTINUED

#### Capital assets

Capital assets, which include land, land improvements and easements are reported in the applicable governmental activities columns in the government-wide financial statements. Capital assets are defined by the District as assets with an initial, individual cost of more than \$5,000 (amount not rounded) and an estimated useful life in excess of one year. Such assets are recorded at historical cost or estimated historical cost if purchased or constructed. Donated capital assets are recorded at estimated fair market value at the date of donation.

The costs of normal maintenance and repairs that do not add to the value of the asset or materially extend assets lives are not capitalized.

GASB Statement No. 34 required the District to report and depreciate new infrastructure assets effective with the beginning of the 2004 calendar year. Infrastructure assets include lake improvements, dams and drainage systems. Neither their historical cost nor related depreciation had historically been reported in the financial statements. For governmental entities with total annual revenues of less than \$10 million for the fiscal year ended December 31, 1999 the retroactive reporting of infrastructure is not required under the provisions of GASB Statement No. 34. The District implemented the general provisions of GASB Statement No. 34 in the 2004 calendar year and has elected not to report infrastructure assets acquired in years prior to 2004.

Major outlays for capital assets and improvements are capitalized as projects are constructed. Interest incurred during the construction phase of capital assets is included as part of the capitalized value of the assets constructed.

Land improvements of the District are depreciated using the straight-line method over the following estimated useful lives:

Assets	in Years
Land improvements	50

Useful Lives

#### Compensated absences

It is the District's policy to permit employees to accumulate earned but unused paid time off. All paid time off that is vested as severance pay is accrued when incurred in the government-wide financial statements. A liability for these amounts is reported in the governmental funds only if they have matured, for example, as a result of employee resignations and retirements. In accordance with the provisions of Statement of Government Accounting Standard No. 16, *Accounting for Compensated Absences*, no liability is recorded for non-vesting accumulating rights to receive paid time off. The General fund is typically used to liquidate governmental compensated absences payable.

#### Long-term obligations

In the government-wide financial statements, long-term debt and other long-term obligations are reported as liabilities in the applicable governmental activities statement of net position. The recognition of bond premiums and discounts as are amortized over the life of the bonds using the straight-line method. Bonds payable are reported net of the applicable bond premium or discount. Bond issuance costs are reported as an expense in the period incurred.

In the fund financial statements, governmental fund types recognized bond premiums and discounts, as well as bond issuance costs, during the current period. The face amount of debt is reported as other financing sources. Premiums received on debt issuances are reported as other financing sources while discounts on debt issuances are reported as other financing uses. Issuance costs, whether or not withheld from the actual debt proceeds received, are reported as debt service expenditures.

#### Note 1: SUMMARY OF SIGNIFICANT ACCOUNTING POLICIES - CONTINUED

#### Deferred inflows of resources

In addition to liabilities, the statement of financial position will sometimes report a separate section for deferred inflows of resources. This separate financial statement element, deferred inflows of resources, represents an acquisition of net position that applies to a future period(s) and so will not be recognized as an inflow of resources (revenue) until that time. The District has only one type of item, which arises only under a modified accrual basis of accounting that qualifies as needing to be reported in this category. Accordingly, the item, unavailable revenue, is reported only in the governmental funds balance sheet. The governmental funds report unavailable revenues from property taxes. These amounts are deferred and recognized as an inflow of resources in the period that the amounts become available.

#### Fund balance

In the fund financial statements, fund balance is divided into five classifications based primarily on the extent to which the District is bound to observe constraints imposed upon the use of resources reported in the governmental funds. These classifications are defined as follows:

Nonspendable - Amounts that cannot be spent because they are not in spendable form, such as prepaid items.

*Restricted* - Amounts related to externally imposed constraints established by creditors, grantors or contributors; or constraints imposed by state statutory provisions.

Committed - Amounts constrained for specific purposes that are internally imposed by formal action (resolution) of the District Board of Managers, which is the District's highest level of decision-making authority. Committed amounts cannot be used for any other purpose unless the Board of Managers modifies or rescinds the commitment by resolution.

Assigned - Amounts constrained for specific purposes that are internally imposed. In governmental funds other than the General fund, assigned fund balance represents all remaining amounts that are not classified as nonspendable and are neither restricted nor committed. In the General fund, assigned amounts represent intended uses established by the Board of Managers itself or by an official to which the governing body delegates the authority. The Board of Managers has adopted a fund balance policy which delegates the authority to assign amounts for specific purposes to the District Administrator.

*Unassigned* - The residual classification for the General fund and also negative residual amounts in other funds. The District considers restricted amounts to be spent first when both restricted and unrestricted fund balance is available. Additionally, the District would first use committed, then assigned, and lastly unassigned amounts of unrestricted fund balance when expenditures are made.

The District has formally adopted a fund balance policy for the General fund. The District's policy is to maintain a minimum unassigned fund balance of 50 percent of the next years budgeted expenditures for cash-flow timing needs.

#### Net position

Net position represents the difference between assets and liabilities. Net position is displayed in three components:

- a. Investment in capital assets Consists of capital assets, net of accumulated depreciation
- b. Restricted net position Consists of net position balances restricted when there are limitations imposed on their use through external restrictions imposed by creditors, grantors, laws or regulations of other governments.
- c. Unrestricted net position- All other net position balances that do not meet the definition of "restricted" or "investment in capital assets".

#### Note 2: STEWARDSHIP, COMPLIANCE AND ACCOUNTABILITY

#### A. Budgetary information

The Board of Managers adopts an annual budget for the General and Implementation funds of the District on an annual basis. During the budget year, supplemental appropriations and deletions are or may be authorized by the Board of Managers. There were no amendments to the budget during 2014. The modified accrual basis of accounting is used by the District for budgeting data. All appropriations end with the fiscal year for which they were made.

The District monitors budget performance on the fund basis. All amounts over budget have been approved by the Board of Managers through the disbursement process.

The District does not use encumbrance accounting.

#### B. Excess of expenditures over appropriations

For the year ended December 31, 2014, expenditures exceeded appropriation in the following fund:

			E	xcess of
			Exp	penditures
				Over
Fund	 Budget	Actual	App	ropriations
General	\$ 98,000	\$ 119,358	\$	21,358

Excess of expenditures over budget was funded by revenues in excess of budget and available fund balance.

#### **Note 3: DETAILED NOTES ON ACCOUNTS**

#### A. Deposits and investments

#### **Deposits**

Custodial credit risk for deposits and investments is the risk that in the event of a bank failure, the District's deposits and investments may not be returned or the District will not be able to recover collateral securities in the possession of an outside party.

In accordance with Minnesota statutes and as authorized by the Board of Managers, the District maintains deposits at those depository banks, all of which are members of the Federal Reserve System.

Minnesota statutes require that all District deposits be protected by insurance, surety bond or collateral. The market value of collateral pledged must equal 110 percent of the deposits not covered by insurance or bonds.

Authorized collateral in lieu of a corporate surety bond includes:

- United States government Treasury bills, Treasury notes, Treasury bonds;
- Issues of United States government agencies and instrumentalities as quoted by a recognized industry quotation service available to the government entity;
- General obligation securities of any state or local government with taxing powers which is rated "A" or better by a national bond rating service, or revenue obligation securities of any state or local government with taxing powers which is rated "AA" or better by a national bond rating service;
- General obligation securities of a local government with taxing powers may be pledged as collateral against funds deposited by that same local government entity;
- Irrevocable standby letters of credit issued by Federal Home Loan Banks to a municipality accompanied by written evidence that the bank's public debt is rated "AA" or better by Moody's Investors Service, Inc., or Standard & Poor's Corporation; and
- Time deposits that are fully insured by any federal agency.

Minnesota statutes require that all collateral shall be placed in safekeeping in a restricted account at a Federal Reserve Bank, or in an account at a trust department of a commercial bank or other financial institution that is not owned or controlled by the financial institution furnishing the collateral. The selection should be approved by the District.

At year end, the District's carrying amount of deposits was \$394,703 and the bank balance was \$417,329. Of the bank balance, \$308,496 was covered by federal depository insurance. The remaining balance was covered by collateral held in the District's name.

#### **Note 3: DETAILED NOTES ON ACCOUNTS - CONTINUED**

#### Investments

At year end, the District's investment balances were as follows:

Types of Investments	Credit Quality/ Ratings (1)	Segmented Time Distribution (2)	(	air Value and Carrying Amount
Pooled investments				
Money market	N/A	less than 6 months	\$	554,185
Non-pooled investments Brokered certificate of deposit Brokered certificate of deposit	N/A N/A	less than 6 months 6 months to 1 year		245,193 246,000
Total non-pooled investments				491,193
Total			\$	1,045,378

- (1) Ratings are provided by Moody's where applicable to indicate associated credit risk.
- (2) Interest rate risk is disclosed using the segmented time distribution method.
- N/A Indicates not applicable or available.

The investments of the District are subject to the following risks:

- Credit Risk. Credit risk is the risk that an issuer or other counterparty to an investment will not fulfill its obligations. Ratings are provided by various credit rating agencies and where applicable, indicate associated credit risk. Minnesota statutes and the District's investment policy limit the Districts investments to the list on page 37 of the notes. The District's investment policy specifically limits investments to the following:
  - Bonds, notes, certificates of indebtedness, treasury bills or other securities now or hereafter issued by the United States of America and its agencies
  - Interest bearing checking and savings accounts, or any other investments constituting direct obligations of any FDIC financial institution
  - Certificates of deposit with federally insured institutions that are collateralized or insured in excess of the \$250,000 provided by the Federal Deposit Insurance Corporation coverage limit
  - o Money market accounts that are 100 percent invested in above referenced government securities
  - Commercial paper issued by corporations organized in the United States with assets exceeding \$500,000,000, of highest quality category by at least two of the three standard rating agencies, maturing in 270 days. The total investment in any one corporation cannot exceed 10 percent of that corporation's outstanding obligations and cannot be more than \$500,000

A reconciliation of cash and investments as shown in the financial statements of the District follows:

Carrying amount of deposits	\$ 394,703
Investments	1,045,378
Total cash and investments	\$ 1,440,081

#### **Note 3: DETAILED NOTES ON ACCOUNTS - CONTINUED**

- Custodial Credit Risk. The custodial credit risk for investments is the risk that, in the event of the failure of the counterparty to a transaction, a government will not be able to recover the value of investment or collateral securities that are in the possession of an outside party. The District's investment policy states that collateral must be placed in safekeeping at or before the time the investments are purchased if the investment is not fully covered by FDIC insurance.
- Concentration of Credit Risk. The concentration of credit risk is the risk of loss attributed to the magnitude of a government's investment in a single issuer. According to the District's investment policy, the District can hold up to 100 percent but not less than 10 percent of investments in United States government Treasury bills, Treasury notes, or Treasury bonds. The District's investment policy also states that the District will not hold more than 90 percent of its investments in interest bearing checking, savings, or certificate of deposit accounts, 20 percent in money market accounts that are 100 percent invested in government securities, and 10 percent in commercial paper meeting outlined requirements.
- Interest Rate Risk. The interest rate risk is the risk that changes in interest rates will adversely affect the fair value of an investment. In accordance with the District's investment policy, no investment maturity shall extend beyond five years to reduce this risk.

#### B. Capital assets

Capital asset activity for the year ended December 31, 2014 was as follows:

	Beginning Balance	Increases	Decreases	Ending Balance
Governmental activities				
Capital assets, not being depreciated				
Land	\$ 37,800	\$ -	\$ -	\$ 37,800
Permanent easements	578,120			578,120
Total capital assets,				
not being depreciated	615,920			615,920
Capital assets, being depreciated Land improvements	1,250,578	-	-	1,250,578
Less accumulated depreciation for Land improvements	(964,636)	(25,012)		(989,648)
Total capital assets being depreciated, net	285,942	(25,012)		260,930
Governmental activities				
capital assets, net	\$ 901,862	\$ (25,012)	\$ -	\$ 876,850

The full depreciation expense amount was charged to programs.

#### **Note 3: DETAILED NOTES ON ACCOUNTS - CONTINUED**

#### C. Transfers

The following interfund transfers were made during 2014:

- The JPA/MOA Emergency fund transferred \$5,750 to the JPA/MOA Operations fund for emergency funds used in projects.
- The Implementation fund transferred \$117,206 to the JPA/MOA Operations fund. This interfund transfer represents the District's cost-share allocation for the funds established pursuant to the Memorandum of Agreement for construction, use, operation and maintenance of the Prior Lake Outlet Channel and Outlet Structure.

#### D. Long-term liabilities

On July 1, 2012, the District issued G.O. refunding bonds to refund the 2006A Tax Supported Bonds. The bonds bear an interest rate of 2.00-2.05 percent. Taxes were projected to produce 100 percent of the debt service requirements over the life of the bonds. As a result of the refunding issue, the District saved \$79,213 in debt service payments and achieved an economic gain (the present value of the difference between the old and new debt service) of \$73,018. The information relating to the bonds is as follows:

Description	Authorized and Issued	Interest Rate	Issue Date	Maturity Date	Balance at Year End
2012A G.O. Crossover Refunding Bonds	\$1.205.000	2.00-2.05 %	07/01/12	12/15/21	\$ 1,080,000

Annual debt service requirements to maturity for the bonds are as follows:

Year Ending	Governmental Activities				
December 31,	Princi	Principal Interest			Total
2015	\$ 130	,000 \$	21,775	\$	151,775
2016	140	0,000	19,175		159,175
2017	145	5,000	16,375		161,375
2018	155	5,000	13,475		168,475
2019	160	0,000	10,375		170,375
2020-2021	350	0,000	10,865		360,865
Total	\$ 1,080	),000 \$	92,040	\$	1,172,040

#### **Note 3: DETAILED NOTES ON ACCOUNTS - CONTINUED**

#### Changes in long-term liabilities

During the year ended December 31, 2014, the following changes occurred in long-term liabilities.

	Beginning			Ending	Current
	Balance	Increases	Decreases	Balance	Portion
Governmental activities					
G.O. crossover refunding					
bonds, series 2012A	\$ 1,205,000	\$ -	\$ (125,000)	\$ 1,080,000	\$ 130,000
Premium on bonds	27,968		(3,496)	24,472	
Total bonds	1,232,968	-	(128,496)	1,104,472	130,000
Compensated					
absences payable	12,983	15,039	(17,315)	10,707	10,707
Total governmental					
activities	\$ 1,245,951	\$ 15,039	\$ (145,811)	\$ 1,115,179	\$ 140,707

#### E. Operating lease

On April 26, 2010, the District entered into an operating lease for office space that ends April 30, 2015. On August 15, 2011 the District entered into an addendum to the lease for additional space. The District paid \$24,600 for rent in 2014.

Annual lease payments for the remainder of the lease are as follows:

Fiscal	Rent per
Year	Year
2015	\$ 8,600

#### Note 4: DEFINED BENEFIT PENSION PLANS - STATEWIDE

#### A. Plan description

All full-time and certain part-time employees of the District are covered by defined benefit plans administered by the Public Employees Retirement Association of Minnesota (PERA). PERA administers the General Employees Retirement Fund (GERF), which is a cost-sharing, multiple-employer retirement plan. This plan is established and administered in accordance with Minnesota statutes, chapters 353 and 356.

GERF members belong to either the Coordinated Plan or the Basic Plan. Coordinated Plan members are covered by Social Security and Basic Plan members are not. All new members must participate in the Coordinated Plan.

PERA provides retirement benefits as well as disability benefits to members, and benefits to survivors upon death of eligible members. Benefits are established by Minnesota statute, and vest after five years of credited service. The defined retirement benefits are based on a member's highest average salary for any five successive years of allowable service, age and years of credit at termination of service.

Two methods are used to compute benefits for PERA's Coordinated and Basic Plan members. The retiring member receives the higher of a step-rate benefit accrual formula (Method 1) or a level accrual formula (Method 2). Under Method 1, the annuity accrual rate for a Basic Plan member is 2.2 percent of average salary for each of the first 10 years of service and 2.7 percent for each remaining year. The annuity accrual rate for a Coordinated Plan member is 1.2 percent of average salary for each of the first 10 years and 1.7 percent for each remaining year. Under Method 2, the annuity accrual rate is 2.7 percent of average salary for Basic Plan members and 1.7 percent for Coordinated Plan members for each year of service. GERF members hired prior to July 1, 1989 whose annuity is calculated using Method 1, a full annuity is available when age plus years of service equal 90. Normal retirement age is the age for unreduced Social Security benefits capped at 66 for Coordinated members hired on or after July 1, 1989. A reduced retirement annuity is also available to eligible members seeking early retirement.

There are different types of annuities available to members upon retirement. A single-life annuity is a lifetime annuity that ceases upon the death of the retiree - no survivor annuity is payable. There are also various types of joint and survivor annuity options available which will be payable over joint lives. Members may also leave their contributions in the fund upon termination of public service in order to qualify for a deferred annuity at retirement age. Refunds of contributions are available at any time to members who leave public service, but before retirement benefits begin.

The benefit provisions stated in the previous paragraphs of this section are current provisions and apply to active plan participants.

PERA issues a publicly available financial report that includes financial statements and required supplementary information for GERF. That report may be obtained on the Internet at www.mnpera.org, by writing to PERA at 60 Empire Drive, Suite 200, St. Paul, Minnesota 55103-2088 or by calling (651) 296-7460 or (800) 652-9026.

#### B. Funding policy

Minnesota statutes, chapter 353 sets the rates for employer and employee contributions. These statutes are established and amended by the State Legislature. The District makes annual contributions to the pension plans equal to the amount required by Minnesota statutes. GERF Basic Plan members and Coordinated Plan members were required to contribute 9.10 percent and 6.25 percent, respectively, of their annual covered salary in 2014. In 2014, the District was required to contribute the following percentages of annual covered payroll: 11.78 percent for Basic Plan GERF members and 7.25 percent for Coordinated Plan GERF members. The District's contributions to the GERF for the years ending December 31, 2014, 2013 and 2012 were \$12,849, \$23,440, and \$23,356, respectively. The District's contributions were equal to the contractually required contributions for each year as set forth by Minnesota statutes. Contribution rates will increase on January 1, 2015 in the Coordinated Plan (6.50 percent for members and 7.50 percent for employers).

#### **Note 5: OTHER INFORMATION**

#### A. Risk management

The District is exposed to various risks of loss related to torts; theft of, damage to and destruction of assets; errors and omissions; injuries to employees; and natural disasters for which the District carries insurance. The District pays annual premiums for its workers compensation and property and casualty insurance. Settled claims have not exceeded the District's coverage in any of the past three fiscal years.

Liabilities are reported when it is probable that a loss has occurred and the amount of the loss can be reasonably estimated. Liabilities, if any, include an amount for claims that have been incurred but not reported (IBNRs). The District's management is not aware of any incurred but not reported claims.

#### B. Permit collateral deposits

The District issues permits to applicants who wish to make changes to land that may affect the water drainage or alter the lake shore within the boundaries of the District. The District requires collateral to be deposited to ensure the projects are completed in accordance with the permit application. As of December 31, 2014, the District was holding \$68,160 of collateral deposits.

#### C. Cost sharing agreement

On October 17, 2007, the District entered into a Joint Powers Agreement with the City of Prior Lake and the City of Shakopee. At the same time, the District also entered into a Memorandum of Agreement with the City of Prior Lake, the City of Shakopee, and the Shakopee Mdewakanton Sioux Community. The purpose of both agreements is to share costs for construction, use, and operation of the Prior Lake outlet channel.

For the year ended December 31, 2014, the District received cost reimbursement revenue of \$72,506 and has unearned revenue of \$183,079.

### OTHER REQUIRED REPORTS

PRIOR LAKE-SPRING LAKE WATERSHED DISTRICT PRIOR LAKE, MINNESOTA

FOR THE YEAR ENDED DECEMBER 31, 2014

## THIS PAGE IS LEFT BLANK INTENTIONALLY



#### INDEPENDENT AUDITOR'S REPORT ON MINNESOTA LEGAL COMPLIANCE

Board of Managers Prior Lake-Spring Lake Watershed District Prior Lake, Minnesota

We have audited, in accordance with auditing standards generally accepted in the United States of America, the financial statements of the governmental activities and each major fund of the Prior Lake-Spring Lake Watershed District (the District), Prior Lake, Minnesota, as of and for the year ended December 31, 2014, and the related notes to the financial statements, and have issued our report thereon dated April 24, 2015.

The Minnesota Legal Compliance Audit Guide for Political Subdivisions, promulgated by the State Auditor pursuant to Minnesota Statute § 6.65, contains seven categories of compliance to be tested: contracting and bidding, deposits and investments, conflicts of interest, public indebtedness, claims and disbursements, tax increment financing, and miscellaneous provisions. Our audit considered all of the listed categories.

In connection with our audit, nothing came to our attention that caused us to believe that the District failed to comply with the provisions of the Minnesota Legal Compliance Audit Guide for Political Subdivisions. However, our audit was not directed primarily toward obtaining knowledge of such noncompliance. Accordingly, had we performed additional procedures, other matters may have come to our attention regarding the District's noncompliance with the above referenced provisions.

The purpose of this report is solely to describe the scope of our testing of compliance and the results of that testing, and not to provide an opinion on compliance. Accordingly, this communication is not suitable for any other purpose.

ABDO, EICK & MEYERS, LLP

olo Eich & Mayor, LLP

Minneapolis, Minnesota

April 24, 2015